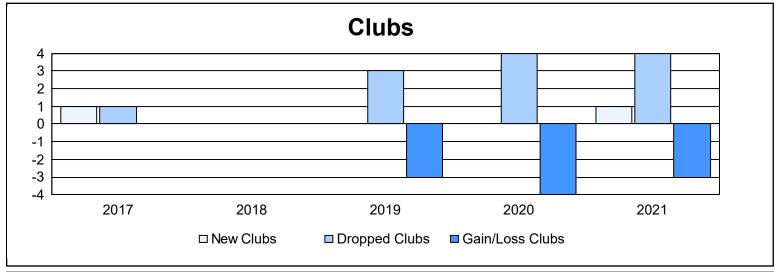
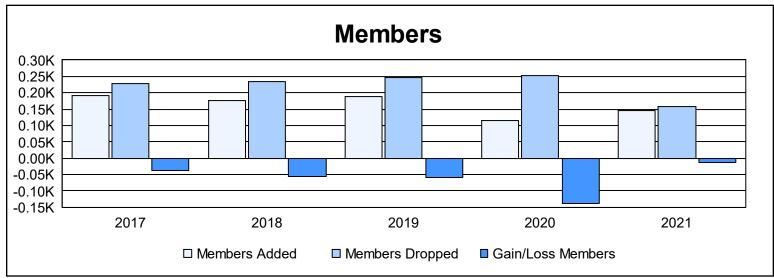
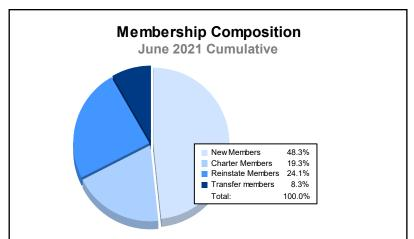
District 16 L

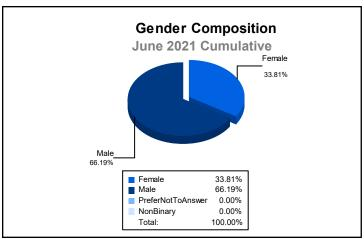
As of June 2021 Cumulative

Year	New Clubs	Dropped Clubs	Gain/ Loss Clubs	New Members	Charter Members	Reinstate Members	Transfer Members	Total Member Added	Total Members Dropped	Gain/ Loss Members
2016-2017	1	1	0	153	21	8	9	191	229	-38
2017-2018	0	0	0	159	1	16	1	177	233	-56
2018-2019	0	3	-3	142	6	19	20	187	245	-58
2019-2020	0	4	-4	81	4	17	14	116	253	-137
2020-2021	1	4	-3	70	28	35	12	145	157	-12
Average	0	2	-2	121	12	19	11	163	223	-60









MBR0065 Page 2 of 2 11/15/2021 2:33:23AM